

# Financial results for 2011



FY 2011			
AUD millions	2011	2010	Δ%
Revenue	1,072.4	1,059.1	1%
EBITDA*	208.9	244.3	(14%)
EBIT*	171.4	205.4	(17%)
Net profit after tax*	78.2	103.1	(24%)
Statutory net profit/ (loss) after tax	(45.1)	93.8	
Earnings per share (cents)	(7.3)	15.6	

<sup>\*</sup> Before exceptional items based on segment reporting

- In line with guidance
- Dividend per share: 5 cents, of which 1.5 cents is franked
- Result includes H1 impairment charge of \$159m



# Divisional performance – FY 2011



EL MANAGON MAN					
DALLIST KILLED	ROCKING THE HE				
IDNC	ning in the state of the state				
MNO					
GEDY					
GED					

FY 2011 Segment result						
	Revenue			EBIT		
AUD millions	FY 2011	Δ% local currency	Δ% as reported	FY 2011	Δ% local currency	Δ% as reported
Australian Regional Media	272.8	(5%)	(5%)	43.6	(27%)	(27%)
New Zealand Media	303.3	(3%)	(5%)	51.8	(25%)	(27%)
Australian Radio Network	133.2	5%	5%	44.9	5%	5%
The Radio Network	86.7	4%	1%	12.5	0%	(3%)
Outdoor	263.7	13%	10%	38.0	33%	31%
Digital Ventures*	12.6			(4.9)		
Corporate				(14.5)		
Total	1,072.4	3%	1%	171.4	(16%)	(17%)

<sup>\*</sup> Includes businesses acquired during the year



# Divisional performance – H2 2011



H2 2011 Segment results						
	Revenue			EBIT		
AUD millions	H2 2011	Δ% local currency	Δ% as reported	FY 2011	Δ% local currency	Δ% as reported
Australian Regional Media	137.9	(7%)	(7%)	26.0	(16%)	(16%)
New Zealand Media	158.6	(3%)	(3%)	28.8	(23%)	(23%)
Australian Radio Network	70.1	6%	6%	24.6	14%	14%
The Radio Network	46.4	2%	2%	7.7	(6%)	(8%)
Outdoor	141.9	11%	10%	25.6	17%	16%
Digital Ventures*	9.4			(2.1)		
Corporate				(5.7)		
Total	564.3	3%	2%	104.9	(11%)	(11%)

<sup>\*</sup> Includes businesses acquired during the year



# APN delivers on commitments



Commitment	Delivered
NPAT \$75-\$77m EBIT \$171-\$173m	<ul><li>NPAT \$78.2m</li><li>EBIT \$171.4m</li></ul>
Reduce publishing costs	<ul> <li>Targeted \$15m annualised saving, delivered \$25m</li> </ul>
Rejuvenate publishing	<ul> <li>New CEO in ARM and new management teams</li> <li>ARM efficiencies and 'digital first' in two markets</li> <li>NZM restructure for multi-media approach</li> <li>NZ Herald grew circulation and readership</li> </ul>
Rationalise print	• 11 printing sites reduced to 8 sites
Expand outdoor	<ul> <li>APNO outperformed market, EBIT up 31%, major contract wins</li> <li>Joint venture Quadrant Private Equity</li> </ul>
Grow radio	<ul><li>ARN markets up 0.9%, ARN up 5%</li><li>TRN market up 2.0%,TRN up 4%</li></ul>
Invest in digital	<ul><li> GrabOne clear market leader NZ</li><li> Acquired CC Media and Jimungo</li></ul>



### Publishing - Australian Regional Media



AUD millions	Revenue		EBIT		
2011 Performance	272.8	(5%)	43.6	(27%)	

- New CEO and management team
- Strong brands and regional market positions with robust cash flows
- Floods and weak consumer confidence had material impact. Good results in mining and resources markets, subdued in tourist markets
- Rejuvenating operating model to deliver sustainable cost reductions by:
  - increasing productivity in commercial teams
  - improving efficiency of editorial and pre-press
  - closure of printing operations (Mackay, Bundaberg)
- 'Digital first' approach in Tweed Heads and Coffs Harbour, early signs encouraging
- In 2012, focus on proactive cost management, digital first rollout to newsrooms (maintaining publication frequency), centralise resources and develop new digital revenue streams



### Publishing – New Zealand Media



AUD millions Δ% local currency	Revenue		EBIT	
2011 Performance	303.3	(3%)	51.8	(25%)

- Cumulative impact economic conditions, earthquakes and weak consumer confidence
- NZM strengthened management team with multi-media focus. Integrated newsroom, single Editor-in-Chief and launched APNZ
- NZM brand audience is 2.6m each week. New Zealand Herald brand audience across print, online and mobile increased to 1.3m people each week
- nzherald.co.nz awarded best website in NZ, reaches 62% of online audience
   Rapid take up of new iPhone and android apps
- New approach to NZ Regional newspapers in content, format and morning editions
- Closure of printing site (Christchurch). Centralised advertising booking and production reduced headcount by 35% from 2009 to 2011
- In 2012, NZM will deliver further substantial cost savings



### Radio – Australian Radio Network



AUD millions	Revenue		EBIT	
2011 Performance	133.2	5%	44.9	5%

- ARN's markets up 0.9%, ARN revenue up 5%
- Final survey for 2011
  - ARN improved to #1 among 25-54 year olds in Adelaide and #2 in all other markets
  - Mix 102.3 was #1 in Adelaide and 97.3 was #1 Brisbane
  - Market share among 25 to 54 years highest since 2008
- Product innovation included '3pm Pick Up' and 'Mix 90s' the first commercially focused in store digital radio with Chemist Warehouse
- In early 2012 launched three new breakfast programs attracting proven talent and new locally focused music format show
- In 2012, ARN focus is building on market share gains and margin expansion



### Radio – The Radio Network



AUD millions Δ% local currency	Revenue		EBIT	
2011 Performance	86.7	4%	12.5	0%

- Radio market up 2.0%, TRN up 4%
- Newstalk ZB remains #1 national network. Now simulcast in FM and AM in 6 major markets increasing audience
- TRN continues to have three of the top five national networks
- TRN launched 8 new radio websites with improved interactivity and greater social media connections and four new phone apps
- Implementation of digital strategy with significant increases in online engagement (UB's up 21%), social connections (Twitter up 600%) and online revenue (up 38%)
- Investment in digital platforms and capabilities for growth
- In 2012, TRN will continue to focus on growing digital revenues and providing integrated client solutions





AUD millions Δ% local currency	Revenue		EBIT	
2011 Performance	263.7	13%	38.0	33%

- Australian Outdoor market grew 3.4% in 2011. APN outperformed market in all major categories
- Australia Strong year for winning new contracts (Main Roads, Top Ryde, Perth airport internal) as well as major renewals (WA buses, Rail Corp, City Link, Perth airport external). Continued in Q1 (Brisbane transit)
- New Zealand Completed integration of OGGI
- Adshel Significant win with the Yarra Trams contract. "Create" initiative provided interactive and digital solutions. Yield management improvements
- Asia Achieved double digit revenue growth in Indonesia and HK, further rollout of Webus HK and webus apps. Solid billboard growth in Hong Kong
- Results above include:
  - Hong Kong revenue \$33m and EBIT \$4.1m
  - Adshel equity accounted earnings of \$6.1m (in EBIT)



# Digital



AUD millions	Revenue	EBIT
Digital Ventures*	12.6	(4.9)

#### Digital capabilities in place, revenue and earnings momentum building

- Increased investment in GrabOne; took controlling equity positions in CC Media and Jimungo; invested with digital incubator Pollenizer
- GrabOne leads NZ with 70% market share
- CC Media's digital distribution network has 6m UVs per month. Delivered 2.2m digital catalogues over the 2011 Christmas period
- GrabOne and CC Media profitable in 2012

#### **Expand digital capabilities**

- Focus on mobile, video, social, ad product and data analytics
- Centralized capabilities have strongly contributed to digital achievements across
   APN, including more than doubling APN digital revenues to \$33.7m in 2011

In 2012, accelerate digital revenue and earnings momentum while continuing to make measured strategic new investments

<sup>\*</sup> Includes businesses acquired during the year

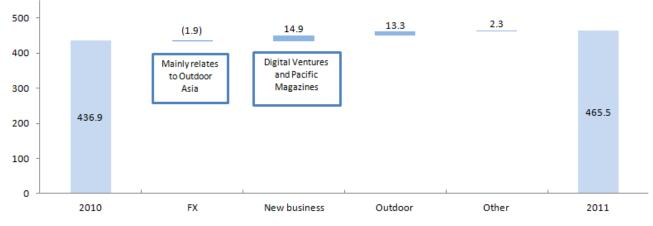
# Financial Summary



AUD millions	Pre exceptionals		Exceptional items/ discontinueds		Post exceptionals	
	FY 11	FY 10	FY 11	FY 10	FY 11	FY 10
Revenue before finance income	1,072.4	1,059.1			1,072.4	1,059.1
Other income	2.2	3.0	21.0	(1.1)	23.3	4.1
Associate profits	5.8	3.7		0.7	5.8	3.0
Costs	(871.5)	(821.4)	(195.1)	6.2	(1,066.6)	(827.6)
EBITDA	208.9	244.3	(174.1)	5.8	34.9	238.5
Depreciation/amortisation	(37.5)	(38.9)		0.2	(37.5)	(39.1)
EBIT	171.4	205.4	(174.1)	6.0	(2.7)	199.4
Discontinued operations	-			4.9	-	(4.9)
Net interest	(55.9)	(49.8)			(55.9)	(49.8)
Tax	(13.9)	(30.4)	53.5	(0.4)	39.7	(30.1)
Non controlling interests	(23.4)	(22.1)	(2.8)	(1.2)	(26.1)	(21.0)
Net profit/(loss) after tax	78.2	103.1	(123.3)	9.3	(45.1)	93.8







Analysis above excludes H2 exceptional costs of \$16.6m (2010: \$6.3m)

Cost growth outside new business and outdoor division less than 1% in H2 compared to 3% in H1




# Exceptional items



AUD millions	FY 11	FY 10
One off gains	21.0	1.1
Redundancies and associated costs	(17.3)	(3.3)
Asset write downs and business closures	(18.3)	(1.7)
Impairment of intangibles	(159.5)	-
Corporate, legal and other	-	(5.0)
Reversal of impairment of investment in associate	-	3.0
	(174.1)	(6.0)
Income tax credit	53.5	2.8
Impact of New Zealand tax changes	-	(2.5)
Minority interest	(2.8)	1.2
Exceptional items, net of tax and minority interest	(123.3)	(4.5)



# Continuing strong cash generation



### **FY 2011 Operating Cash Flow**

AUD millions	FY11	FY10
EBITDA (pre-exceptionals)	208.9	244.3
Operating cash flow (pre-exceptionals)	211.1	237.2
% of EBITDA	101%	97%
Adjusted for Adshel	104%	100%

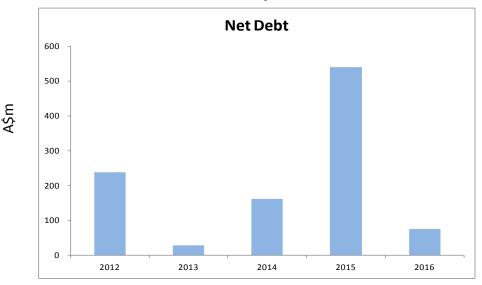


# Credit profile



- Total debt of \$669m at year end and net debt of \$646m
- October 2012 maturities fully covered by undrawn committed lines
- Outdoor transaction improves credit profile

#### **Debt Maturity Profile**



Calendar year of expiry







### Play

Your guide to good-times.

Wednesday April 14, 2010 Kim Cattrall hints at third *Sex and the City* movie Filter By: Please Select



Exchange rates	AUD/NZD		AUD/HKD	
	2011	2010	2011	2010
June half average	1.335	1.267	8.108	6.942
Full year average	1.306	1.273	8.041	7.141
Period end rate	1.314	1.326	7.934	7.917





- Dividend of 5.0 cents of which 1.5 cents is franked
- Payable 30 March 2012 (record date of 8 March 2012)
- Dividend reinvestment plan in place with 2.5% discount



# Summary of operational imperatives for 2012



#### **Publishing**

- Drive further efficiencies to deliver substantial cost reductions in publishing
- Continue to increase our audiences across print, online and mobile

#### Radio

- Build on ratings momentum
- Grow share above the market

#### Outdoor

- Complete APN Outdoor joint venture with Quadrant Private Equity
- Drive growth agenda

### **Digital**

- Accelerate digital revenue and earnings momentum
- Continue to target measured strategic new digital investments



### Market update



Advertising market in Australia and New Zealand remains mixed.

Publishing divisions benefit from the \$25m of annualised cost savings implemented in 2011.

Resilient performances from our Australian outdoor and radio businesses. However, New Zealand remains behind prior year comparisons that preceded the impact of the Christchurch earthquake.

Further update to trading at the Annual General Meeting in May.





### Disclaimer

- APN News & Media Limited (APN) does not accept any liability to any person, organisation or company for any
  loss or damage suffered as a result of reliance on this document. All statements other than statements of historical
  fact are, or may be deemed to be, forward-looking statements, and are subject to variation. All forward-looking
  statements in this document reflect the current expectations of APN concerning
  future results and events.
- Any forward-looking statements contained or implied, either within this document or verbally, involve known and
  unknown risks, uncertainties and other factors (including economic and market conditions, changes in operating
  conditions, currency fluctuations, political events, labour relations, availability and cost of labour, material and
  equipment) that may cause APN's actual results, performance or achievements to differ materially from the
  anticipated results, performance or achievements, expressed, projected or implied by any forward-looking
  statements.

