

MARKET ANNOUNCEMENT

Jarden Future Leaders Conference: Presentation & Trading Update

SYDNEY, 26 October 2022 – HT&E Limited [ASX: HT1] attaches a copy of the presentation and trading update to be presented today at the Jarden Future Leaders Conference.

ENDS

_---

This announcement has been authorised for release by the Company Secretary of HT&E Limited.

For further information, please contact:

Peter Brookes, Citadel-MAGNUS, +61 407 911 389, pbrookes@citadelmagnus.com

Helen McCombie, Citadel-MAGNUS, +61 411 756 248, hmccombie@citadelmagnus.com



Jarden Future Leaders Conference

October 2022



Why HT&E?

Our ambition is to build the best broadcast radio and digital audio business in Australia, offering our audiences and clients a gateway to develop deeper connections in the booming world of audio.

- Radio listening is at an all time high and growing new audiences
- Radio's transition into digital audio is gaining momentum and will continue in 2023 with digital audio listening accelerating
- Radio's role in advertising well understood and it's share of revenue remains consistent with new revenue growth opportunities in digital audio emerging
- Regional acquisition has diversified the business and integration is delivering revenue synergies
- Collaborative industry body future proofing the medium
- Strong balance sheet and cash generating business supporting fully franked dividend and a buyback

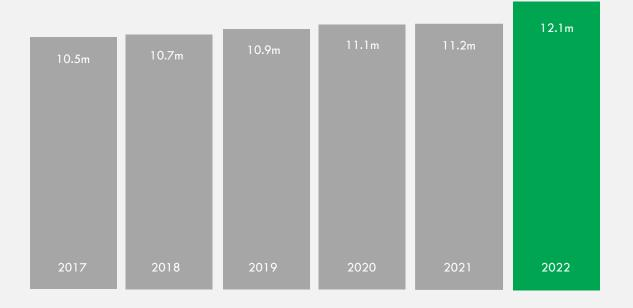




Record high for commercial radio audiences

Commercial radio's audience has grown over 1.2 million listeners (nearly 12%) in the last 5 years

Record high for Commercial Radio audiences¹



Commercial Radio continues to engage listeners of all ages²

Commercial Weekly Listening by age demographic

Age groups	Cumulative Audience %	Time Spent Listening (T) (h:mm)
People 10-17	86.1	10:06
People 18-24	73.3	8:54
People 25-39	76.9	9:21
People 40-54	79.4	13:23
People 55-64	80.3	16:25
People 65+	70.5	18:36
People 10+	77.4	12:36
Homes with Children 0-17	81.1	10:38



GfK Radio Ratings, SMBAP, Commercial stations (simulcast and DAB+), Cume (000), S1-8 2016-2019, S1-2, 6-8 2020, S1-8 2021 & S1-6 2022 Mon-Sun I2mn-I2mn, All People I0+

²⁾ CRA Commercial Weekly Listening by age demographic

CADA - new multi-platform youth media brand

ARN's multi-platform youth media brand, connecting with 3M+ each week

Targeting & growing young audiences:

#1 DAB station for 18-24s in Sydney¹ 72% Instagram & 88% YouTube audience = 18-34²

Significant audience ecosystem growth:

Measured across broadcast, streaming, podcast, digital, video & social - grown from 367,000 pre-launch, to 3.1M weekly connections in June 2022³

National audience focus:

10+ DAB Sydney cume increased each survey 2022. Marketing from Sept '22 to focus on opportunity in Bris & Melb markets



TARGETING ALL PEOPLE 18-29



CONTENT PRODUCED AT THE SPEED OF CULTURE

ACROSS BROADCAST, PODCAST, DIGITAL, **VIDEO AND SOCIALS**





AUTHENTIC & CREDIBLE COMBINED TALENT REACH OF 3.8M VIA THEIR OWN SOCIAL PLATFORMS⁶





AUSTRALIA'S HOME OF HIP HOP AND R&B



- 1) GfK, Sydney, Mon-Sun, 0530-12mn, p18-24, Cumulative Audience, Survey 6 2022
- Instagram Meta Analytics for CADA & YouTube Analytics, January-September 2022
- 3) Facebook, Instagram, YouTube, Megaphone, GfK Radio Ratings, Google Analytics, Adswizz January-June 2022

ARN'S AUDIOSPHERE IS AUSTRALIA'S FIRST, MOST COMPELTE AUDIO OFFERING

For advertisers, ARN's audio solutions seek to leverage the while Audiosphere, providing audio entertainment, experiential connections, audio messaging, dynamic creative and campaign amplification.





Unique live and local content








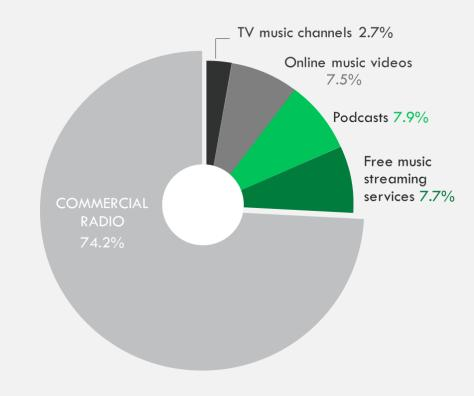
Radio dominates expanding audio market

MASS REACH BY RADIO. GROWTH FROM **DIGITAL AUDIO.**



SHARE OF AUDIO: 34 OF ALL LISTENING IS RADIO

Live Australian commercial radio accounts for nearly three quarters of all listening on audio platforms that have advertising

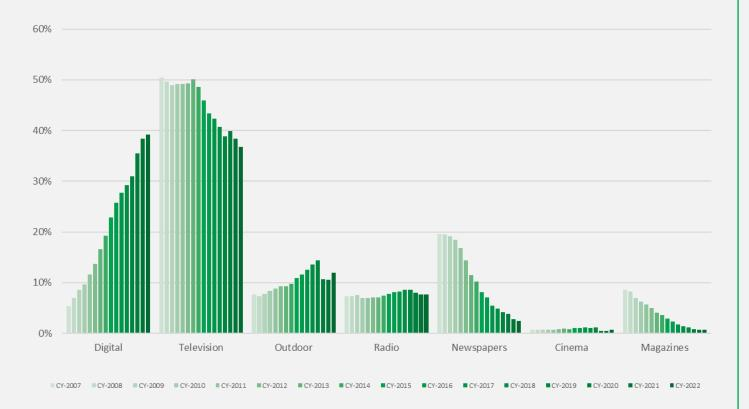




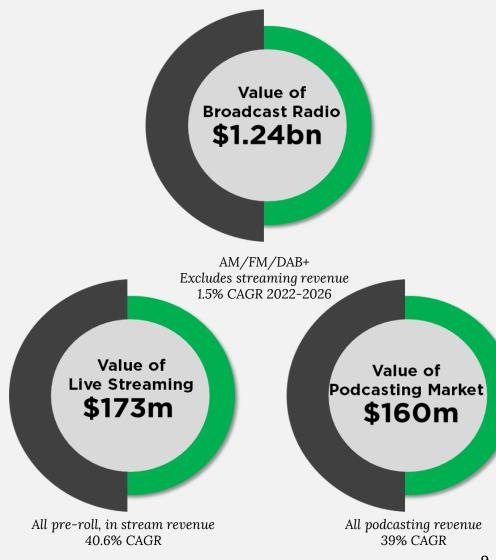
GfK S6, SMBAP, AM/FM/DAB+,0530-2359, P10+, Nielsen CMV, Metro Filter, National Survey 7, 2022, p14+

Radio is resilient. New revenue opportunities emerging

SHARE OF AGENCY SPEND

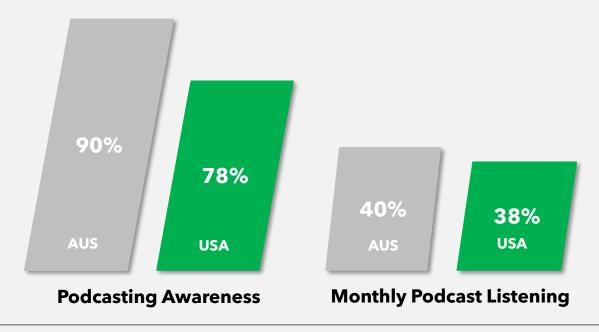






Podcasting in Australia

Podcasting is Australia's fastest growing advertising opportunity





Australian podcasting awareness 90%, up from 72% five years ago




Monthly podcast listening increased by one million people over the past 12 months (from 37% to 40%).

Podcast listening in Australia has overtaken the US.







Who's Listening

A Sound Audience.

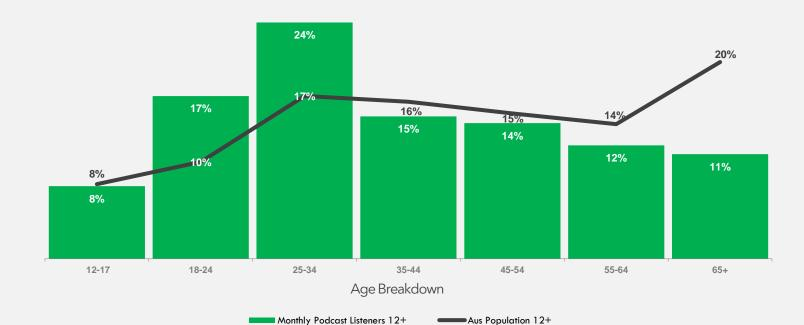


8.6 mMonthly Australian Podcast Listeners 12+ (40%)*



48% Female Listeners





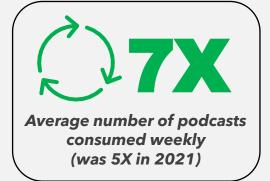
ource:

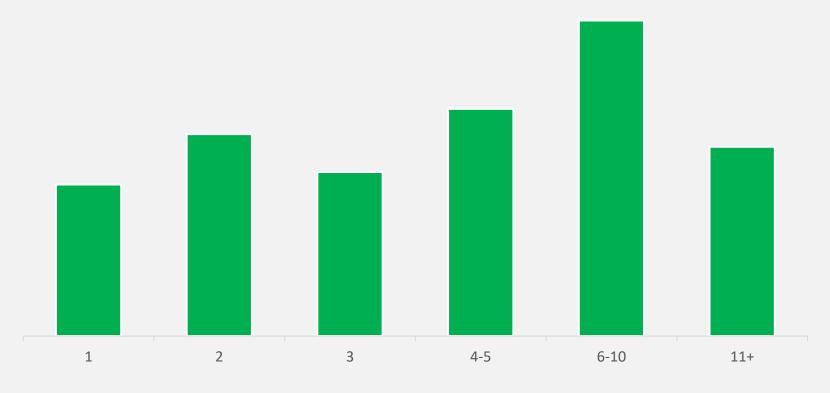
Infinite Dial 2022, Edison Research, listened to a podcast in the last month
ABS Australian Demographic Statistics, 2021 (population aged 12+ years = 21.6 million)



Highly Engaged

Australian Podcast Consumption

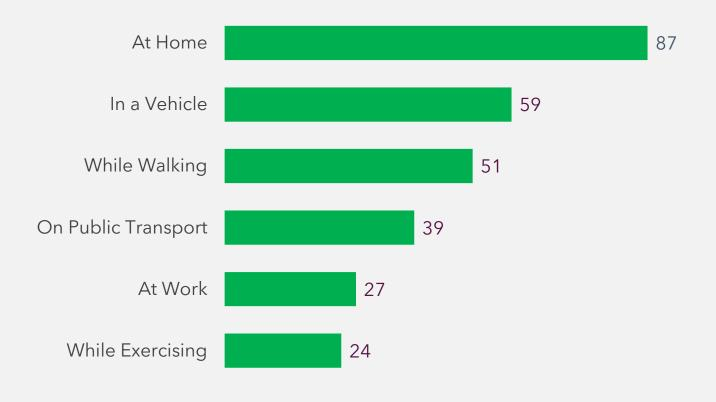






Where Are They Listening?

Percentage by location





Australian podcast ranker


September 2022



AUSTRALIA'S #1 PODCAST PUBLISHER

5.4 MILLION LISTENERS

24+ MILLION
MONTHLY
DOWNLOADS















14

Podcast To Broadcast Strategy

Driving audiences across our ecosystem



The radio show catchup podcast charts in the most downloaded episodes aiding radio trial




Australia's biggest podcast for females 18-34, 450k+ monthly cume Increasing reach & revenue with radio



BROADCAST

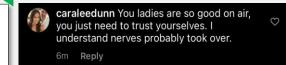
Trialling new talent
Re-engaging podcast fans with KIIS
Fuelling online/social content



The radio show references and airs key podcast moments aiding podcast trial













Strategic acquisition fast-tracking future growth

opportunities



A\$ million	2022	2021	% Change	2021 Pro forma	% Change Pro forma	
Revenue						
Metro	97.2	93.0	5%	93.0	5%	
Regional	54.2	_	100%	48.7	11%	
Total Revenue	151.4	93.0	63%	141.7	7%	
Costs						
Metro	(68.4)	(64.9)	5%	(64.9)	5%	
Regional	(33.6)	_	100%	(31.7)	6%	
Total Costs	(102.1)	(64.9)	57 %	(96.6)	6%	
Share of associates NPAT						
Metro	2.6	2.0	31%	2.0	31%	
EBITDA						
Metro	31.4	30.1	4%	30.1	4%	
Regional	20.6	_	100%	16.9	21%	
Total EBITDA	52.0	30.1	73%	47.0	11%	
EBITDA margin						
Metro	32%	32%		32%		
Regional	38%	-		35%		
Total	34%	32%		33%		

- Combined network of 58AM/FM stations across 33markets
- Targeting +\$6-8m in 2022 and up to +\$20m p.a. within 3 years

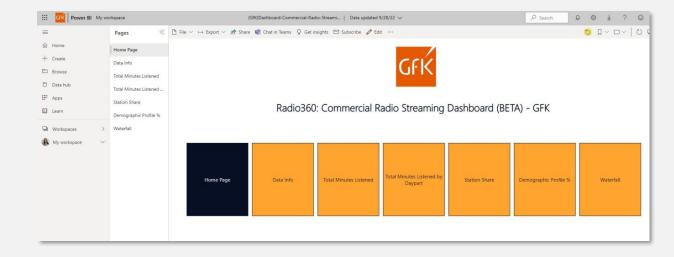


Collaborative CRA looking to the future

PROMINENCE-FREE, EASY, UNIVERSAL ACCESS TO RADIO IN CARS AND ON SMART SPEAKERS



IMPROVED AUDIENCE MEASUREMENT SYSTEM







Trading Update





Trading Update

ARN

Total radio revenues for Q3 finished +7%¹ on same time last year following a soft July advertising market. Growth continues to come from both metro and regional markets.

Costs remain in line with previous guidance.

Cody

Adjusted revenues² for Q3 finished up +17% on same time last year. The business is expected to be cashflow positive for the year subject to market conditions holding.



Thank You





Disclaimer

HT&E Limited (HT&E) does not accept any liability to any person, organisation or company for any loss or damage suffered as a result of reliance on this document. All statements other than statements of historical fact are, or may be deemed to be, forward-looking statements, and are subject to variation. All forward-looking statements in this document reflect the current expectations of HT&E concerning future results and events.

Any forward-looking statements contained or implied, either within this document or verbally, involve known and unknown risks, uncertainties and other factors (including economic and market conditions, changes in operating conditions, currency fluctuations, political events, labour relations, availability and cost of labour, material and equipment) that may cause HT&E's actual results, performance or achievements to differ materially from the anticipated results, performance or achievements, expressed, projected or implied by any forward-looking statements.

HT&E uses certain measures to manage and report on its business that are not recognised under Australian Accounting Standards. These measures are collectively referred to as "non-IFRS financial measures" and include EBITDA before exceptional items, EBIT before exceptional items and net profit before exceptional items.

Figures, amounts, percentages, prices, estimates, calculations of value and fractions in this presentation are subject to the effect of rounding. Accordingly, the actual calculation of these figures may differ from the figures set out in this presentation.



